# Open Doors 2015 – Country Overview Canada



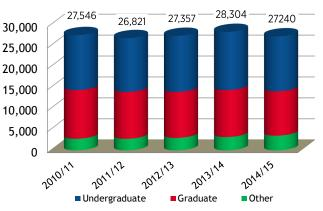
### Total students in the U.S.

	2013/14	2014/15	%Δ
Undergraduate	13,916	13,131	-5.6%
Graduate	11,207	10,605	-5.4%
Other	3,181	3,504	10.2%
Total	28,304	27,240	-3.8%

#### **Top receiving Institutions**

Undergraduate	% from Total
1 Wayne State University	2.6%
2 New York University	2.3%
<sup>3</sup> University of California - Berkeley	1.7%
4 University of Pennsylvania	1.7%
5 University of Southern California	1.6%
Graduate:	% of Total
1 Harvard University	5.0%
2 Columbia University	4.1%
<sup>3</sup> Wayne State University	3.0%
4 New York University	2.7%
5 Cornell University	2.5%

### Students in the U.S. by degree



#### **Top receiving States**

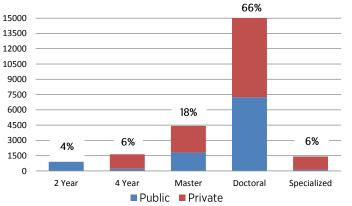
	State	% from Total
1	New York	19.3%
2	California	11.8%
3	Massachusetts	9.1%
4	Michigan	6.6%
5	Pennsylvania	4.6%

Total U.S.	students i	n Canada
2012/13	2013/14	% Δ
1,380	1,470	6.5





## Students Choices by Institution Type



Your Official Source on U.S. Higher Education Visit EducationUSA.state.gov for more information.



# Open Doors 2015 – Country Overview Canada



International Stu	dents by A	cademic	Level a	nd Plac	e of Orig	in, 2014/	2015
Place of Origin	% Ugrad	% Grad	% Non- degree	% OPT	<u>2013/14</u>	<u>2014/15</u>	% Δ
World total	40.9	37.2	9.6	12.3	886,052	974,926	10.0
The Americas	47.5	27.7	16.7	8.1	100,622	113,618	12.9
Canada	48.2	38.9	3.0	9.8	28,304	27,240	-3.8

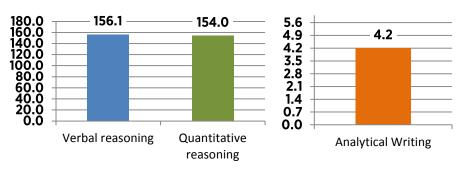
Stude	nt Dem	ographic	S
Total Population		35,099,836	
	Total %	Male	Female
Population on student age 15-24	12.4	2,236,425	2,111,681

\*Source:www.cia.gov/library/publications/the-world-factbook

a	U.S. studen
/isas	
5	2014
5	2013
	2011

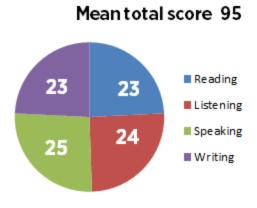
Source:travel.state.gov/Immigrant and Non immigrant visas issued at foreign service posts 2013 &2014

## **GRE** mean scores



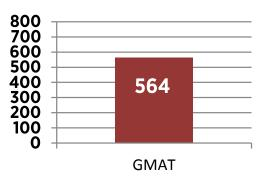
\*Source:www.ets.org/s/gre/pdf/snapshot\_test\_taker\_data\_2014.pdf, 07/13-06/14





\*Source:www.ets.org/s/toefl/pdf/94227. 01/14-12/14

# **GMAT Mean Score**



\*Source:http://www.gmac.com/market-intelligence-and-research/research-library/ gmat-test-taker-data/profile-of-gmat-testing-citizenship-report.aspx, 07/13-06/14



The **Open Doors** report is published by the Institute of International Education with support from the U.S. Department of State's Bureau of Educational and Cultural Affairs. A full press kit and further details on the **Open Doors 2015** surveys and their findings can be accessed on <u>www.iie.org/opendoors</u>.